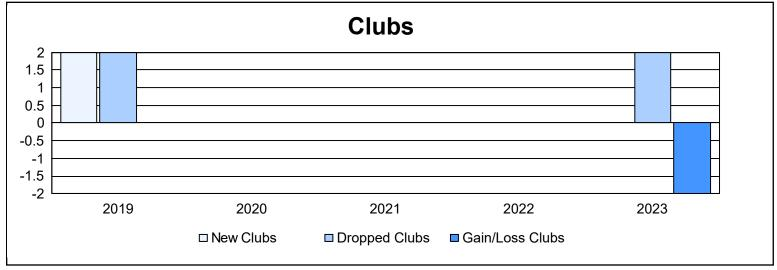
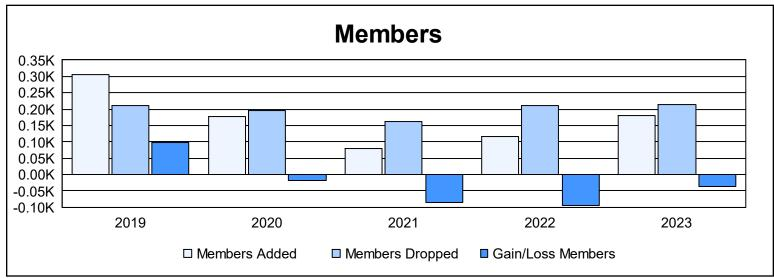
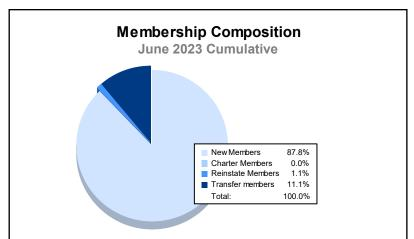
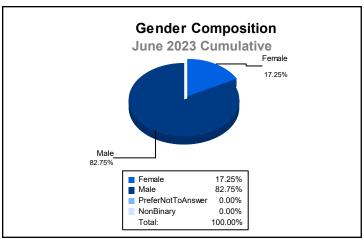
District 111BS As of June 2023 Cumulative

Year	New Clubs	Dropped Clubs	Gain/ Loss Clubs	New Members	Charter Members	Reinstate Members	Transfer Members	Total Member Added	Total Members Dropped	Gain/ Loss Members
2018-2019	2	2	0	144	102	3	58	307	210	97
2019-2020	0	0	0	162	5	2	9	178	195	-17
2020-2021	0	0	0	64	0	3	12	79	163	-84
2021-2022	0	0	0	102	0	2	12	116	211	-95
2022-2023	0	2	-2	158	0	2	20	180	215	-35
Average	0	1	0	126	21	2	22	172	199	-27









MBR0065 Page 2 of 2 9/8/2023 4:12:52PM